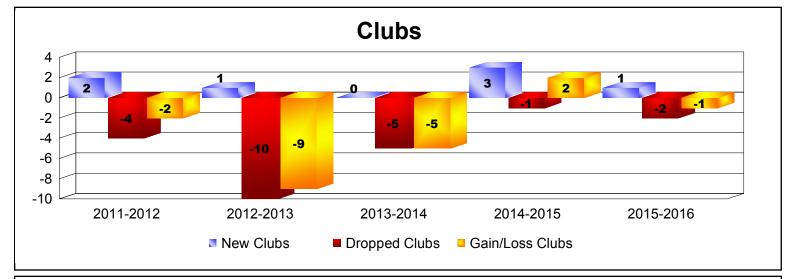
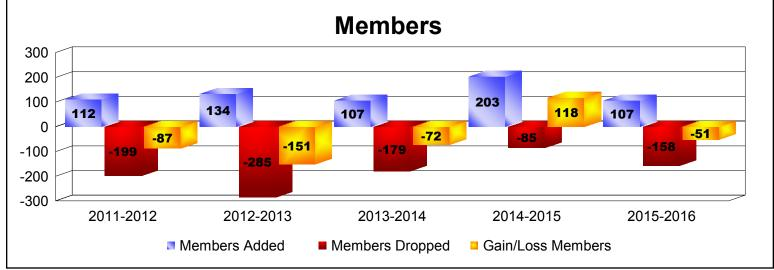
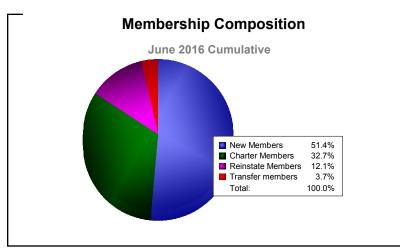
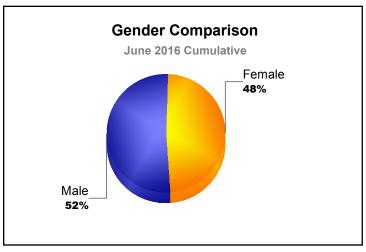
District 414 As of June 2016 Cumulative

| Year | New Clubs | Dropped Clubs | Gain/ Loss Clubs | New Members | Charter Members | Reinstate Members | Transfer Members | Total Member Added | Total Members Dropped | Gain/ Loss Members |
|-----------|--------------|------------------|------------------------|----------------|--------------------|----------------------|---------------------|--------------------------|-----------------------------|--------------------------|
| 2011-2012 | 2 | -4 | -2 | 50 | 44 | 15 | 3 | 112 | -199 | -87 |
| 2012-2013 | 1 | -10 | -9 | 76 | 26 | 17 | 15 | 134 | -285 | -151 |
| 2013-2014 | 0 | -5 | -5 | 73 | 18 | 13 | 3 | 107 | -179 | -72 |
| 2014-2015 | 3 | -1 | 2 | 91 | 71 | 39 | 2 | 203 | -85 | 118 |
| 2015-2016 | 1 | -2 | -1 | 55 | 35 | 13 | 4 | 107 | -158 | -51 |
| Average | 1 | -4 | -3 | 69 | 39 | 19 | 5 | 133 | -181 | -49 |









MBR0065 Page 1 of 1 9/15/2016 10:45:37AM